# SIGHTGLASS LIGHTFITTINGS



Branch office / exclusive agent:

Type L 20 deH Sch sp, 20 W, 240 V, Ex d e IIC T5 Gb, Ex t IIIC T95°C Db IP67, Ex II 2 G + D, with tilting hinge fixation "Sch"



## Short information and advantages General technical data

For 40 years, the light fitting of the type L 20 deH has continuously been developed and adapted to maintain its position at the forefront of available technology. In addition the the well known MM quality and reliability, it offers due to an unrivalled range of fixation possibilities, together with an extensive range of options and accessories, the following advantages:

department:

- For the purchasing Highly competitive prices due to compact value-engineered design and efficient manufacturing techniques
  - Short lead times

For the design or plant engineer:

- Easy installation with the availability of 4 fixation systems (tilting hinge "Sch", flange "F", footring "N", tension springs "Z"), covering all the requirements for applications on:
  - Circular sightglassses to DIN 28120 / 28121 or similar
  - Screwed sightglasses similar to DIN 11851
  - Sightflow indicators for pipelines
- Particularly designed for applications with vessels, reactors, agitated tanks and silos, producing brilliant illumination, even in difficult circumstances due to built-in highly polished reflector
- Classified in T5 temperature class
- Light unit may be installed in any orientation without restriction
- Admitted for use in food processing applications
- Available on request fitted with transport handle "T1", thus serving as a hand or portable lamp
- Available for use with different common terminal voltages (see on page 3)
- To be equiped with energy saving electronic timers "V" / "U". The "V" version permits the operation of the light fitting both on the unit and at a distance, the "U" version at a distance only
- To be equiped with a built-in device for momentary operation "D"

For the maintenance electrician:

- Quick and easy replacement of bulbs
- Large junction box facilitates easy connection

For the safety officer: ATEX equipment protection level (EPL): Gb (zones 1 and 2) and Db (zones 21 and 22)

Operating conditions: Completely independent of the vessel internal pressure or vacuum. There is no restriction

on the mounting position of the light fitting.

**Electrical data:** AC or DC, depending on supply voltage Supply:

(Note: With built-in transformer AC only)

Terminal voltages: Please refer to table on page 3

Power: 20 W

**Enclosure protec**tion degree:

IP 67, dust tight and protected against the effects of temporary immersion to EN 60529 / DIN VDE 0470 part 1

Construction and materials: The lamp housing and fixations are made from corrosion resistant cast aluminium alloy [Anticorodal, Mg <1%]. On request, and at extra charge, painted with a two component acrylic based paint finish "K". Cable gland M 20 x 1,5. Connection at terminals for wires up to 2,5 mm<sup>2</sup>. In addition, an extra external 4 mm<sup>2</sup> earth terminal is provided. When timer "V" or "U" is fitted, a standard operating time of 3 minutes is programmed at our works, other time periods may be specified at the time of ordering. With builtin transformer, the light fitting contains an integrated fuse. Sockets: BA 15 d or G4.

# Technical data Accessories Mounting options

Designation	L 20 deH				
Nominal rating	(W)	20			
Terminal voltage with built-in transformer (AC)	(V)	24, 36, 42, 115, 230, 240			
Secondary voltage of built-in transformer	(V)	12			
Bulb		Halogen			
Socket		BA 15 d or G4			
Weight *	(kg)	4,55			
Ignition protection type to	EN 60079-0 / 60079-1 / 60079-7 / 60079-31	Ex d e IIC Gb Ex t IIIC Db IP67			
Explosion groups		IIC / IIIC			
Temperature class G / D	$T_a = -20$ °C / + 40°C ( $T_a$ up to + 60°C on request)	T5 / T95°C			
ATEX		Ex II 2 G + D			

<sup>\*</sup> Only light fitting. Fixations: "Sch" 0,3 kg, "Z": 0,27 kg, "F": 0,55 kg, "N" depending on DN



## Transport handle

This ergonomic and insulated handle makes transport around the plant easy, and also facilitates the use of the light fitting for inspection inside a vessel on a trailing lead.



#### Paint finish

The special two component acrylic paint finish protects against corrosion in excessively agressive environments, and may satisfy customers special aesthetic requirements.



#### Opal glass screen

In some cases, such as in pipeline flow indicator applications, a strong blinding effect occurs. For such situations we offer an opalised glass screen fitted into the unit, which increases the dispersion of the light and eliminates glare.



## Device for momentary operation

In order to cut down on wasted energy and improve the bulb life, the light fitting may be equiped with a built-in device providing momentary illumination. This device **cannot be combinded** with either timer "V" or "U". (Please refer to our leaflet "switches, pushbuttons and timers").



. . . M

### Timers ...V/U

The timers for operation **on** the unit or **at a** distance ...V or at distance only ...U save energy and increase the lifetime of the bulb by limiting operation to approximately 3 minutes. They are particularly recommended for short or sporadic observation of the vessel contents. The timers **cannot** be combined with the device ...D. (Please refer to our leaflet "switches, push-buttons and timers").

#### Mounting possibilities:

- On sightglasses to or similar to DIN 28120 / 28121:
  See table right
- On screwed ("dairy") type sightglasses similar to DIN 11851:

On special grooved collar nuts. (On enquiry please state the nominal diameter [DN]).

(**Only** with fixation "N").


On sightflow indicators:
 With the tilting hinge fixation "Sch", the footring fixation "N" or with specific adaptation by the customer.

Nominal diameter (DN	۷)	5	0	8	0	10	00	12	25	15	50	20	00
Sightglass to DIN 281 Sightglass to DIN 281	` ,	Α	В	Α	В	Α	В	Α	В	Α	В	Α	В
	Fixation												
	N	•	•	•	•	•	•						
	Z					•		•		•			
	Sch					•		•		•		•	

# Dimensions Applications



CHEMLUX® sightglass light fitting, type L 20 dH Sch, 20 W, 230 V, Ex d e IIC T5 Gb, Ex t IIIC T95°C Db IP67, Ex II 2 G + D, with fixation "Sch" on a basket centrifuge



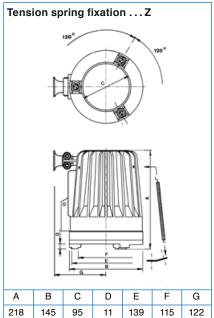
CHEMLUX® sightglass light fitting, type L 20 deHsp, 20 W, 240 V, Ex d e IIC T5 Gb, Ex t IIIC T95°C Db IP67, Ex II 2 G + D, mounted on top of a distillation column

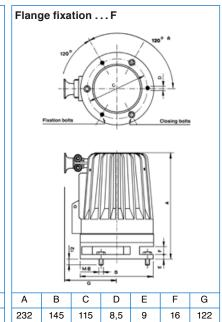


CHEMLUX® sightglass light fitting, type L 20 deH M sp, 20 W, 24 V, Ex d e IIC T5 Gb, Ex t IIIC T95°C Db IP67, Ex II 2 G + D, mounted with an opal glass screen "M" on a pipeline flow indicator

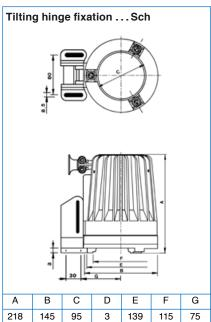
All dimensions in mm.

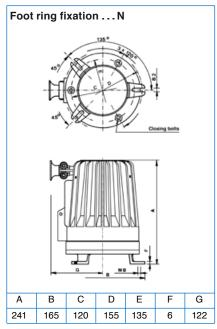
Subject to changes without preliminary notice.





\* Other non-standard flanges on request





Non-standard fixation systems on request

Do you wish for more information about our wide range of light fittings for use in hazardous and safe areas, about our range of circular sightglasses to DIN 28120/28121, screwed sightglasses similar to DIN 11851, rectangular or D-ended sightglasses, pipeline flow indicators, centrally or sideways operated wipers, hinged sightglasses, spraying devices, camera systems for hazardous areas or our complete sight and lightglass units VETROLUX®? Are you interested in other types, special versions or different protection degrees? If yes, please contact us, our branch office or our local agents – it is our business! You will find the necessary indications about our sales network on the Internet.